

HIGH-RATE Series

SLF-12250

FRONT ACCESS



VALVE REGULATED LEAD ACID BATTERY (V.R.L.A.)



ABSORBED GLASS MAT TECHNOLOGY (A.G.M.)



10 YEAR DESIGN FOR UPS AND STANDBY APPLICATIONS



The SLF series of batteries are ideal for installations where real estate is at a premium. The front access design, permits rapid installation and reduced maintenance time.

Features and Benefits

- Ten year design life in float service.
- A recognized component of U.L.
- Valve regulated lead acid battery (VRLA).
- Absorbed glass mat technology (AGM) with gas recombination greater than 99%.
- Operates at a low internal pressure.
- Never needs watering; minimal maintenance.
- Shock absorbent thick wall construction.
- Advanced lead tin calcium alloy, reduces grid corrosion and promotes long battery life.
- Flame-retardant polypropylene case and cover compliant with U.L.1778 with an Oxygen Limiting Index of greater than 28%.
- Cold forged nonporous terminal bushings; eliminate post leakage.
- Thermally welded case to cover bond; eliminates both acid and electrical leaks.
- Over-sized, through the partition inter-cell welds for minimal power loss.
- Flame arresting, low pressure safety release venting system for individual cells, recognized per U.L.924.
- Measured high vacuum acid fill, reduces electrical variability between cells.
- Terminal and bussbar covers.

Options

- Custom wire harnesses.
- 10 volt version.

Speci	fications
Cells / Volts	6 cells / 12 volts
Terminal type	Threaded copper insert, 5/16"
Short circuit current	9700 amps
Impedance @ 77° F 25° C	1.42 milliohms
Weight lbs / kgs	162 / 73.4
Electrolyte (S.G.)	1.300
Capacity @ 77°F (25°C)	200 AH (8 hrs) to 1.75 V.P.C.
Operating temperature range:	-40°C/-40°F to
	60°C/140°F
Charging voltage / current:	2.27 to 2.30 volts per cell,
	constant voltage at a maximum
	current of C/4 amps.
Temperature compensation:	Subtract 3mV/°C/cell or 1.7 mV/
Apply for temperature range of	°F/cell, above 25°C/77°F.
0°C/32°F to 40°C/104°F.	Add 3 mV/°C/cell or 1.7 mV/
	°F/cell, below 25°C/77°F.
Storage time from a fully	6 months at 25°C/77°F. For
charged condition:	each 9°C/15°F rise, reduce
	the storage time by half.
AC ripple from charging source	1.5% peak to peak of float
Overall dimensions	10.08" H x 21.12" L x 8.46" W
(inches, mm)	256mm H x 536mm L x 215mm W

No transport restrictions

- Surface transport. Classified as non-hazardous material as relates to DOT-CFR Title 49 part 171-189.
- Maritime transport. Classified as non-hazardous material as relates per IMDG amendment 27.
- Air transport. Complies with IATA / ICAO, special provision A67.

Constant power ratings, Watts per battery @ 77°F (25°C) in minutes										
Final V.P.C.	5	10	15	20	30	40	45	50	60	90
1.60	8268	6482	5235	4231	3128	2510	2290	2063	1756	-
1.67	7950	6280	5030	4085	3070	2428	2215	2000	1740	-
1.70	7790	6184	4890	3960	3005	2347	2141	1978	1725	-
1.75	7490	6040	4730	3867	2860	2347	2141	1960	1700	1286



HIGH-RATE Series

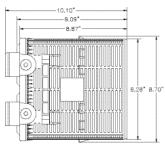
SLF-12250



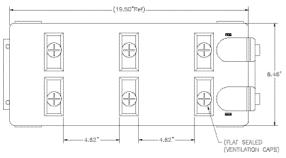
POWER BATTERY offers an extensive line of pre-wired and fused battery cabinets that are UL and CUL approved. Custom DC voltages complete with breakers and chargers are also available.

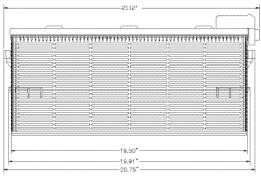
Battery Cabinet Systems (pre-wired with SLF-12250 batteries)									
Cabinet	No.of	inches / millimeters Weight							
model	batteries	W	D	Н	lbs / kgs				
CZ3	12	42.0 / 1067	31.5 / 800	50.3 / 1278	2244 / 1018				
CZ6	16	42.0 / 1067	31.5 / 800	61.3 / 1557	2992 / 1357				
CZ4	20	42.0 / 1067	31.5 / 800	72.3 / 1837	3740 / 1696				

Modular Racking System								
Rack model Qty W D H lbs / kg								
EZ1	4	20.3 / 516	23.0 / 584	22.5 / 572	748 / 339			
Open front modular stacking system. Can be stacked 4 high								



Rack selection chart for Front Access Batteries									
Floor Rack	Maximum number of batteries								
Model	SLF-12105	SLF-12205/SLF-12250							
RB52	10	5							
RB52B	20	10							
RB52T	30	15							
RB52-4T	40	20							





H	Hours discharge rates in constant current (Amperes) and constant power (Watts) @ 77°F (25C°)											
Volts	per cell	1	1.5	2	3	4	5	6	7	8	20	24
1.75	Amps	136	108	86.0	60.0	45.0	37.0	31.0	26.3	25.0	11.0	8.90
1.70	Watts	1700	1286	1029	736	559	467	398	340	319	136	109
1.80	Amps	128	102	82.0	58.0	43.5	36.0	30.4	25.7	24.1	10.6	8.60
	Watts	1640	1211	970	699	536	446	379	321	301	130	105
1.85	Amps	121	96.0	78.0	54.0	41.5	33.6	29.0	24.8	23.2	10.1	8.30
1.00	Watts	1605	1138	915	648	507	412	357	305	285	125	101
1.90	Amps	117	91.0	72.0	51.0	40.0	32.0	27.0	24.0	22.5	9.40	7.80
1.70	Watts	1505	1094	860	597	476	388	332	_ 300	285	120	97.0

U.S.A.

Power Battery Company, Inc. 25 McLean Blvd. Paterson, N.J. 07514-1507

Phone: (973) 523-8630
Fax: (973) 523-3023
E-mail: sales@powbat.com
Website: www.powerbattery.com

CANADA

Power Battery (Iberville) Ltd.

770 Thomas Ave. Saint-Jean-sur-Richelieu, Québec, J2X 5E7

Phone: (450) 346-3273 Fax: (450) 346-8003 E-mail: sales@powbat.com Website: www.powerbattery.com UK

E-mail:

Website:

Power Batteries Ltd.

Premier Way, Abbey Park Industrial Estate Romsey, Hampshire, SO51 9AQ Phone: +44 (0)1794 835900 Fax: +44 (0)1794 835910

sales@powbat.co.uk

www.powbat.co.uk